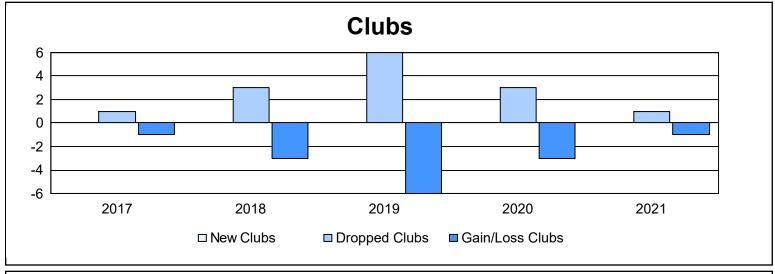
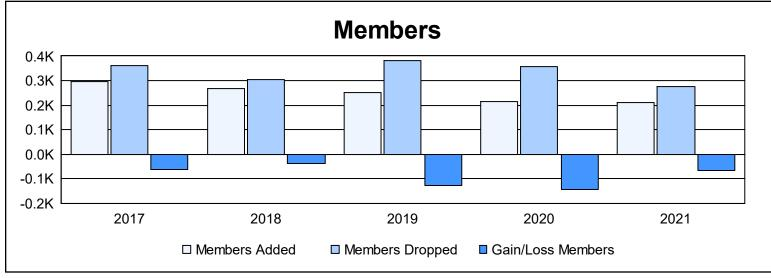
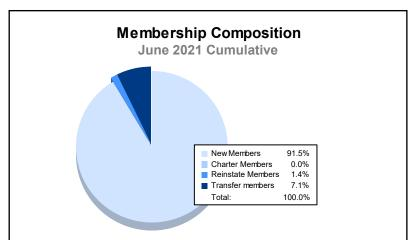
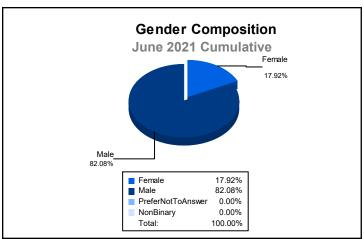
District 336 C As of June 2021 Cumulative

Year	New Clubs	Dropped Clubs	Gain/ Loss Clubs	New Members	Charter Members	Reinstate Members	Transfer Members	Total Member Added	Total Members Dropped	Gain/ Loss Members
2016-2017	0	1	-1	274	4	18	1	297	360	-63
2017-2018	0	3	-3	259	0	2	8	269	305	-36
2018-2019	0	6	-6	240	0	6	6	252	380	-128
2019-2020	0	3	-3	196	1	1	17	215	358	-143
2020-2021	0	1	-1	193	0	3	15	211	277	-66
Average	0	3	-3	232	1	6	9	249	336	-87









MBR0065 Page 2 of 2 5/10/2022 2:54:39AM